


LET THERE BE**DESIGN.**

FEATURES

- Premium 304 Grade Stainless Steel
- Solid Mount Construction
- Concealed Installation Hardware
- Solid End Cap provided for side opposite to the door for a seamless look





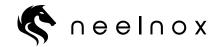
No Rosette

Medium Rosette

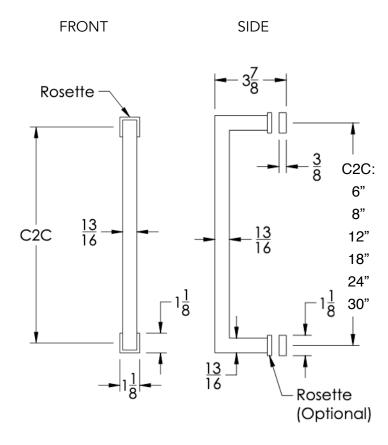
COLLECTION UNIVERSAL B

SINGLE DOOR HANDLE

Model		Product	Finishes Available
UNI-SSDB <u>XX-XX</u> Sin		ngle Door Handle	Multiple finishes available. Over 23 finishes to choose from.
finishes	Polished (-P)	Antique Copper (-ACOP)	Polished Gold (-PGLD)
	Brushed (-B)	Polished Brass (-PBRS)	Brushed Copper (-BCOP)
	Brushed Gold (-BGLD)	Matte White (-WHT)	Brushed Rose Gold (-BRGD)
	Matte Black (-BLK)	Brushed Modern Bronze (-BMBRZ)	Brushed Black (-BRBLK)
	Oil Rubbed Bronze (-ORB)	Glossy White (-GWHT)	Polished Black (-PBLK)
	Brushed Brass (-BBRS)	Polished Rose Gold (-PRGD)	Antique Nickel (-ANKL)
	Brushed Bronze (-BBRZ)	Unlacquered Brass (-UBRS)	Black Nickel (-NKBL)
	Antique Brass (-ABRS)	Polished Nickel (-PNKL)	

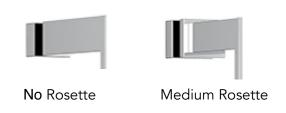


C2C	No Rosette	Medium Rosette
6"	UNI-SSDB6-NR	UNI-SSDB6-MR
8"	UNI-SSDB8-NR	UNI-SSDB8-MR
12"	UNI-SSDB12-NR	UNI-SSDB12-MR
18"	UNI-SSDB18-NR	UNI-SSDB18-MR
24"	UNI-SSDB24-NR	UNI-SSDB24-MR
30"	UNI-SSDB30-NR	UNI-SSDB30-MR



Installation Notes: Center to center hole drilling dimension are same as mentioned in column. Diameter of glass hole for installation is 1/2".

Standard hardware supplied can accommodate glass thicknesses 1/4" to 1/2". Please contact us for custom hardware in case glass thickness exceeds 1/2".



Dimensions in inches

NOTE: Dimensions subject to change without notice.